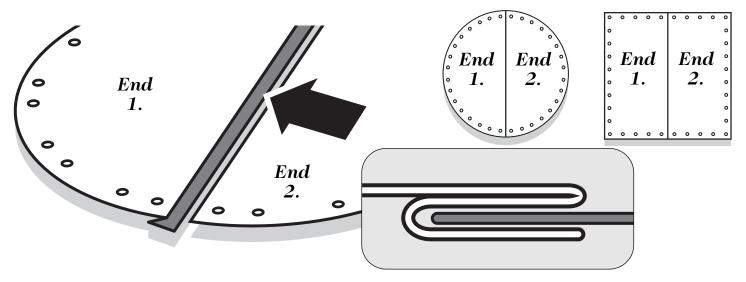
MODULAR COVER ASSEMBLY INSTRUCTIONS

Method 1

Circular and square pools

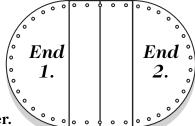
The cover is in two (2) sections. Align each side and overlap join to cover the velcro edge, press together and fold flap and secure on underside all the way across the cover.

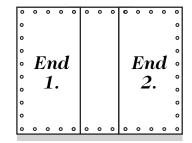


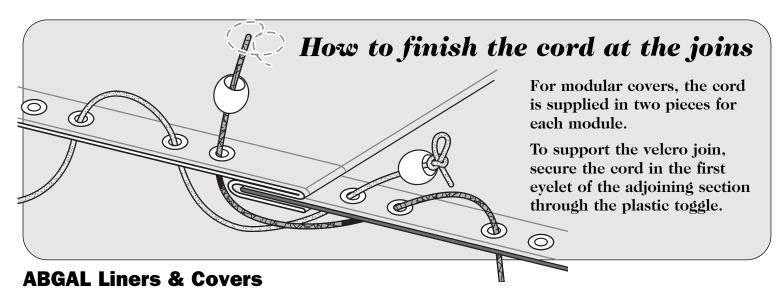
Method 2

Oval and rectangular pools

Cover ends are supplied in two (2) sections. Each end is joined with the mid section to make the full size cover. Align each side and overlap the first join to cover the velcro edge, press together and fold flap and secure on underside all the way across the cover. Repeat for all other joins to assemble the cover.







ABGAL PTY. LTD. ACN 010 151 578 ABN 78 033 608 597 DIVISIONS: SUNSTATE POOL LINERS, SUNYEAR PRODUCTS & ABGAL AUSTRALIA All correspondence to: PO Box 1566, Browns Plains BC, QLD 4118 Head Office: 56 Magnesium Drive, Crestmead, QLD 4132 Australia Telephone: (07) 3803 9000 Fax: (07) 3803 6420 Home Page: www.abgal.com.au Email: us@abgal.com.au